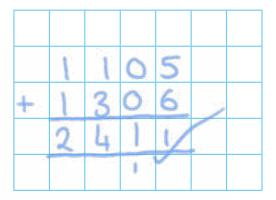
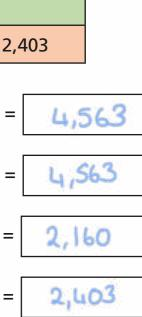


<b>c)</b>			Th	Н	Т	0	
			2	4	1	1	
		-	1	3	0	6	
			1	1	0	5	
Соі	mple	ete t	he f	act	fam	ily f	01
						4,5	56
				2	,160	)	
	2,16	0		+	2,1	400	3
	2, 4	03		+	٦,	160	
	4,2	563		-	2,0	03	
		12		-	2,1	60	
L	4,5	0.0					
L		is w	orki		out 5	5,671	
L				ng c	out 5		
L		is w		ng c	0		
L		is wo	ιH	ng c T 7	0		
L	ddy	is we Th 5	ι Η 6 2	ng c T 7 5	0		

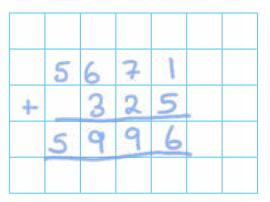
What addition should he do? Check Teddy's calculation.



ne bar model.



## 325



- ing the same addition.
- Is this a good idea? What mistake has Teddy made?



Match the inverse calculations.

6

7

$$623 + 1,240 = 1,863$$
 $2,483 - 623 = 1,860$ 
 $1,860 + 1,240 = 3,100$ 
 $2,483 + 617 = 3,100$ 
 $1,860 + 623 = 2,483$ 
 $3,100 - 1,860 = 1,240$ 
 $3,100 - 2,483 = 617$ 
 $617 + 1,866 = 2,483$ 
 $2,483 - 617 = 1,866$ 
 $1,863 - 1,240 = 623$ 

Complete the calculations.

Use inverse operations to check your answers.

a) 372 + 405 = **777** 

